

COVID-19 PROTOCOL COLOMBIAN ROLLERSPORTS FEDERATION

Reference: Guidelines Resolution – Colombia's Ministry of Health

Guidelines Biosafety Protocol – English translation, June 18th 2021

Biosafety Protocol Colombian Rollersports Federation

Introduction

This document provides a list of risk mitigating provisions to be implemented in sport activities during the COVID 19 pandemic by Colombian Rollersports Federation and its stakeholders. Special attention in applying both: the compulsory and optional provisions, should be paid to regions and areas with a relevant virus circulation.

This document will be adapted according to the needs of each discipline (individual or team sports), local government regulations from the city where the event is held and number of participants and staff registered for the event.











💶 Haciendo historia desde 1.954 🛮

NIT.: 860.077.223-7 / Cra. 74 # 25F - 10
Barrio Modelia - Bogotá, Colombia
PBX: 263 2225 - 295 0867 / Cel.: 316 834 8916
E - mail: fedepatin@gmail.com - info@fedepatin.org.co
www.fedepatin.org.co

INTERNATIONAL COMPETITIONS AND TRAINING

The return to sport practices depends on number of factors:

- The clinical situation of the athletes and the participating support and training staff
- The degree of physical contact specific to each particular type of sport.
- The location and means related to sport activities
- Training conditions and possibility to comply with all preventive measures.

For this reason, several goals shall be achieved: health and safety protection of:

- Athletes and their family members.
- The athletes' teams and National Federation's staff
- Event staff, contractors and other involved personnel who are in direct contact with the aforementioned categories.
- The general public (if any)

Preserving the health and safety of the community is the utmost priority. Therefore, any activity should be carried out under strict medical supervision.

The Venue Layout and Logistics

Information

Providing the right in-venue information service is crucial to conduct the sport activities in a safe environment. Following is a list of recommended procedures for sport organizers to follow:

- Provide sufficient information on COVID-19 to all athletes.
- In case of symptoms compatible with suspected COVID-19 infection occurrence, promote and encourage early consultation
- Make sure guidelines for hand hygiene, use of facial masks and social distancing are visibly displayed and coherent,
 - o posters and brochures on site
 - Flyers and leaflets
 - Via emails or social media distribution
- Provide instructions for correct FOP operations and maintenance. Instructions should include:
 - Service and maintenance work in and on facilities
 - o Guidelines for facility and venue staff
 - o Equipment maintenance with their specific cleaning and other hygiene
 - o procedures
 - Transportation, accommodation and free-time activities.
- Display instructions on:













- Correct hand washing technique and other hygiene
- Facial mask positioning and use
- Social distancing at key locations in the venue.

Venue access check points and tracing system

Managing venue access following a strict policy is mandatory to prevent infection spreading among event participants and visitors. The following provisions must be followed:

- Access must be allowed only to registered participants wearing Personal Protection Equipment (PPE). Surgical grade facial masks are required as a minimum.
- Provide training sessions scheduled in advance only. No entry shall be allowed without prior registration. Use mobile applications to handle reservations, if possible.
- To identify and track any potential carriers of COVID-19, maintain a record with the contact details of all participants attending the event
- For easier tracing and access of identical pending groups, facilitate recurring access regime
- Measure body temperature while avoiding direct physical contact by using an infrared thermometer. Everyone with a temperature level of 37.5 °C or higher shall NOT enter the venue!
- Access to the venue will be controlled by the Colombian Rollersports Federation staff.
- Attendees with flu-like respiratory symptoms must not be admitted to the venue. Anyone else falling within the criteria described as "suspicious case" shall not be allowed to access the venue
- Provide several Entry and Exit points for emergency use only
- Provide one directional system of all venue Entry and Exits points.
- All indoor or closed areas must be ventilated. Ventilation should be natural. Use of air conditioning systems (AC) should be avoided.
- Close all areas for gathering of individuals. The use of changing rooms should be prohibited or strictly regulated, if needed essentially.
- If local regulations allow spectators at the event, the organizer must guarantee that no direct contact between spectators and attending athletes with their team staff is possible.
- Develop and apply -when possible- venue Entry-Exit system strategy with easy-tosee and follow signs and marking social distancing zones each 6 feet (2 meters) on the ground or walls.

It is a social and personal responsibility to report any symptoms compatible with the definition of suspected case, and to the same extent comply with the isolation measures in case of close contact

Close contact is considered to be any person who spent at least 15 minutes within a distance of less than 2 meters from a suspected or confirmed case of COVID-19. It is recommended that any person having had contacts with a suspected or confirmed case of COVID-19 be kept in strict isolation for 14 days as from the last contact or until the disease in the source case is ruled out.

An isolation space should be arranged within the training area to allow any athletes showing symptoms during the day to be in isolation in that space (and wearing a surgical mask) until an assessment is made by the medical team and a decision is made about whether such case is a













possible "suspected case". If signs of new outbreaks are identified, the activity must be immediately suspended. All the participants (coaches, collaborators and athletes) should submit an affidavit certifying that they do not have chronic and / or respiratory disease entailing an associated risk.

Institutions shall be responsible for the coordination and execution of the actions provided for in this Protocol, and report on the implementation. Therefore, they should establish an ad hoc committee with a person in charge of monitoring the situation and the compliance with the protocol.

In-Venue Operations and Hygiene Standards

The entire venue area must be subjected to deep cleaning and thorough disinfection on a daily basis. Standard cleaning routines shall be conducted in between each practice or competition session/heat. The procedure for cleaning and disinfecting surfaces and common areas will be conducted in accordance with the usual cleaning and disinfection policy adopted by the facility. Given the persistence of viral particles on latex / nitrile materials, the use of gloves is discouraged except for specific tasks such as cleaning and direct contact with secretions.

Coronaviruses are inactivated in contact with diluted bleach having a chlorine concentration equivalent to 500 to 1000 ppm (10 ml of bleach with a concentration of 50 gr / l of sodium hypochlorite per litre of water) or 70% alcohol. It should be noted that diluted bleach must be used within 24 hours, after which it loses its efficacy and must be replaced.

To maximize venue safety against infection spreading, the following additional provisions must be followed:

- Ensure that all STAFF are equipped and supplied sufficient volume of PPE (personal protective equipment). The cleaning staff shall have all the necessary PPE to carry out their daily routines and minimize their exposure to potentially contaminated surfaces (eye protection, mask, gloves and apron, and appropriate footwear).
- When handling paper or other types of documents, the use of gloves is not required but frequent handwashing and hygiene is recommended.
- Provide accessible and easy-to-find disinfectant / sanitizer stations at all of the Entry and Exit points
- All workers shall be correctly and visibly identified during their entire stay at the facilities.
- The sale of food and beverages within the premises is not recommended
- All rental services of protective gear or sporting equipment are prohibited
- To solve unexpected risk situations inside or outside the venue efficiently, an emergency strategy plan must be defined and displayed visibly

Training, Practice or Competition sessions and In-Venue meetings

Coordinated practice and training sessions are crucial to lower infection risks. Following provisions must be arranged and strictly followed:

- Limit the maximum number of participants allowed in a single training session. Such maximum number shall be calculated from the size of the designated FOP area and must













allow participants to maintain a social distancing space of 6 feet or 2 meters from each other at all times.

- To limit social gatherings, schedule the practice sessions with recurring cleaning breaks included after each session is completed.
- Athletes' meetings and other competition related meetings (either of technical or informational character) should not be held in the venue but organized digitally via video conference calls.

Transportation, Accommodation and Free-time activities:

Transportation, Accommodation and transfers between hotels and venues must be planned carefully and supervised accordingly for each event, respecting the security measures implemented by local governments.

All athletes and staff attending the events should be lodged in official accommodation locations with dedicated floors and prearranged provision. These provisions should follow the event Covid policy agreed with the organizers and limit the potential contact with the general public (when allowed).

- The event organizer should encourage all attendants to stay only within the premises of official accommodation locations and in their dedicated floors only.
- Sharing rooms should be avoided.
- Group gatherings at check-ins and check-outs must be avoided.
- Scheduled dining service in hotel restaurant or accommodation should be applied
- Buffet service should be avoided at all times
- When selecting official event accommodation, the organizers should prioritize locations within a walking distance from the venue
- If event accommodation isn't within a walking distance, use of private transportation is advised. Public transportation should be avoided.
- All vehicles for private transportation should be ventilated and not shared with other passengers. Disinfection and other hygiene must be applied.
- Use of facial masks and maximum distance within transportation vehicles is required.
- Event organizers can provide special transfer services conducted by a dedicated transportation company. Services should be scheduled and defined in detail with all health measures applied.
- In case of using public transportation, following these regulations is advised:
 - Use of three-layer (surgical) facial masks at all times!
 - Thorough hand hygiene prior, during and after the transfers should be carried out.
 - Always carry a personal hygiene kit with you (soap, alcohol gel, disposable tissues, towels to dry your hands, etc.)
 - Maintain social distancing by keeping 6 feet or 2 meters space between other passengers
 - o Avoid crowds and group gatherings at the stations or other passenger











collecting areas

- Cover the nose and mouth when coughing or sneezing with a disposable tissue. After its use, tissues shall be immediately disposed of in designated áreas
- All free time activities involving group or crowd gatherings are not recommended and should be avoided at all times.

Any activity that increases mobility, displacement and greater interaction of people will produce an increase in the number of cases, which is why strict compliance with the recommendations must be sought and ensured.

Athletes and staff comportment

Event access and attendance is regulated to athletes and essential staff only. All athletes and staff shall be familiar and able to recognize COVID 19 symptoms and report it immediately as they occur. Please follow the following guidelines on these matters:

- DO NOT attend competitions or training if you show symptoms compatible with COVID 19
- You should NOT attend competitions or training if you belong to any risk group*
- DO NOT attend meetings or gatherings of groups and individuals. Avoid social contact if you decide to take a break from your training session
- Maintain social distance of 6 feet or 2 meters at all times when in the venue
- Maintain sports distance of 12 feet or 4 meters (during training intervals) and 18 feet or 6 meters (when hyperventilating: in activity)
- Athletes are exempted from mandatory use of the three-layer (surgical) facial masks during their sport activities but shall comply with sports distancing provisions at all times when possible.
- Access to the venue will be limited. Use the venue only if you are practicing sports. Leave immediately after finishing your practice or competition session
- At the end of each training or competition day, athletes should change their clothes and store them together with their used towels (when applicable) in a sealed plastic bag for later cleaning. After putting the clothes in the bag, hands should be immediately sanitized.
- Clothing and towels used during training or competition time should be washed upon returning home or to athletes' hotel and accommodation.
- To limit the use of dressing or changing rooms (if available), athletes are advised to wash and shower themselves at hotels and accommodation or upon returning to their homes
- Athletes should clean their equipment prior and post their practice and competition sessions. Athletes should prevent direct contact with other athletes' equipment at all times.
- During training, practice or competition sessions, all athletes should avoid any physical social contacts such as: hugs, high fives, avoid fist bumps, etc.
- DO NOT touch surfaces with your hands if unnecessarily (seats, railings, etc). Do not













share any mobile devices, food or drinks with other athletes or attendees in the venue Any activity that increases mobility, displacement and greater interaction of people will produce an increase in the number of cases, which is why strict compliance with the recommendations must be sought and ensured.

- Maintain regular hand hygiene with 70% alcohol, gel alcohol or wash with soap and water. Especially after finishing training, practice or competition session and before leaving the venue
- If you need to sneeze or cough within the FOP, cover your nose and mouth, cough into your sleeve or elbow (as shown in Annex XI).
- Avoid touching your face after being in direct contact with any objects, obstacles or the surface of the FOP
- Encourage responsibility within the venue area
- Do not advise or encourage spectators to enter the FOP. Only dedicated staff is allowed to the FOP area.
- Only one legal guardian can accompany a minor (when necessaty). All legal guardians, i.e., parents or other legally entitled personnel, must be registered prior entering the hosting location, following World Skate procedures (accesses to the venue, FOP may not be granted, according to the city restrictions/regulations that may apply).

*risk group includes people with any of the following diagnose/characteristics:

- Diabetes
- Cardiovascular disease (hearth failure, coronary hearth disease, valve replacement, congenital heart disease)
- Chronic kidney disease on dialysis
- Chronic respiratory disease (chronic obstructive pulmonary disease, congenita emphysema, bronchopulmonary dysplasia, cystic fibrosis, moderate and severe asthma, bronchiectasis)
- Inmunosuppression (congenital, HIV, people with inmunosuppressive medication, asplenia)
- Cancer & transplant patients
- Obesity
- Elderly >65 years
- Unvaccinated
- Immunocropromised for any reason

Staff key roles

Two roles are identified as critical to the successful application of the COVID19 Risk mitigation plan:

Infectious Disease Officer (IDO)

He or she is a trained medical expert specialized in infectious disease risk mitigation. The IDO is appointed by World Skate and is responsible for the application of the risk mitigation policy.











Among the duties of the IDO:

- Works with Colombian Rollersports Federation and Corresponding Health Authorities of the event to guarantee the correct application of the policy
- Ensuring cleaning procedures occur and verify effectiveness
- Identifying and remedy any potential transmission situations
- Begin contact tracing in the event of a positive test result
- IDO will inspect and instruct sanitization of each venue and indoor event space
- IDOs will be equipped with Safe Companies ATP and Air Quality Readers
- IDO will always be in direct contact with security personnel
- IDO may instruct security personnel to remove any individual who fails to comply with event policies. If an individual is removed from an event space their credential will be voided and they will be denied access to event spaces for the remainder of the event.

National Team Manager (NTM)

As by World Skate competition rules, the NTM represent the NGB and National Team members in the relationships with the LOC and WS. The NTM is responsible for the compliance of National team athletes and staff to the policy.

Pre-Event Activities

Colombian Rollersports Federation, working in conjunction with the IDO, will elaborate and communicate to the registered attendants prior to the event, detailing policies and providing educational information to maintain a safe environment throughout all the events.

Testing

A COVID19 plan must be defined and implemented by the competition organizer following the leadership of the IDO. Testing must include all attending Athletes and staff. Entering at the venue must be conducted recurrently:

- Upon arrival at the event all athletes, athlete support staff, and production staff will report for COVID-19 test and wellness check. No one will be allowed to access the event venue until they have both: a negative COVID test and have cleared the wellness screening.
- Individuals will be held in a designated isolation area until they receive a result.
- Any individual who tests positive will be isolated further and given instructions to seek a PCR test to confirm diagnosis. Rapid antigen test provides false positives a negatives as cross reaction are quite common - a positive has to be confirmed by PCR.
- individuals who test Positive will NOT receive a second antigen test
- Positive individuals will be asked to depart the event venue. Event Directors will be notified
- Individuals who test negative will move into the Wellness screening area before being released into registration. (see Wellness Screening below)













- All test results will be reported to the appropriate state and local agencies.
- Athletes and Staff will be tested on arrival and then every 48 hours.
- A detailed testing plan will be elaborated by the IDO working in conjunction with the event host and will be communicated to the attendants a minimum of one week before the event starts.

Daily Wellness Screening

- All athletes, athlete supporting staff and production staff will submit to a health screening upon arrival and prior to accessing the venue or event areas daily.
- Once cleared a colour-coded wristband will be placed on their wrist and a sticker attached to their credentials or helmet. Access to the venue or event spaces without a wristband with corresponding day-colour and event credentials will not be permitted.
- Health screenings will include: Thermal Testing, COVID Questions, O2 Saturation.
- Health screening personnel will be dressed in appropriate PPE for the space and transmission risk level.

Personal Protective Equipment (PPE) for Athletes and Staff

- While PPE guidelines will continue to evolve and follow all state and local regulations at the time of the event. Surgical grade masks are required as a minimum required PPE in all indoor event areas and outdoor event venues.
- Competing athletes should remove their masks only when they are in the FOP during their competition heat or practice sessions.
- All interviews will take place with appropriate social distancing measures and in a designated place. This may include clear plastic barriers or remote interviewers and masked production staff.
- Clear consistent signage explaining this requirement will be posted at all indoor or venue entry points, in high traffic areas and at restrooms entries.
- Pre-event communications explaining facial mask requirements should be sent to athletes and staff.

The following personal protective equipment (PPE) must be worn by all cleaning staff members while performing deep cleaning:

- If required for use with the chemicals deployed, PPE of the cleaning staff will include disposable coveralls with hoods (separated or integral to the coverall) and disposable foot coverings (i.e., 18-inch-high boot type disposable foot coverings or foot coverings integral to the coverall).
- Nitrile gloves, as appropriate to the job task, should also be worn during cleaning and disinfection of contaminated areas and surfaces.
- N-95 face masks will be worn during the entire time on site. Safety goggles will also be worn by staff members while working within decontamination zones.
- Athletes, athlete support and staff.

Individuals (Athletes, Athlete support or event staff) who fail to comply with this requirement













will be removed from the venue immediately. Enforcement will be carried out in a joint effort of event staff, IDOs and event security.

Cleaning and Occupancy Guidelines

FOP and VENUES

- IDO will inspect courses and identify elements of high transmission risk
- Each venue should be fully cleaned between each practice or competition heat
- High traffic touch points around venues, such as handrails, should be cleaned frequently.
 The IDO will determine frequency after inspecting venue
- Deck and surrounding areas should be constantly monitored for water and beverage containers. Any unintended beverage should be removed.

Offices

- Each office space will have a posted capacity and hours of operation. Staff will be encouraged to work from their lodging whenever possible.
- Offices spaces will be sanitized every 2 hours; deep cleaned and sealed and the end of operation each day.
- Designated entrance and exit pathways will be enforced whenever possible.

Common Spaces

- Plexiglass barriers will be placed in areas where interactions between staff and athletes will commonly take place and in specific office areas to facilitate interactions that must take place between staffing pods.
- Hand sanitizing stations will be placed at all conference centre entrances, in high traffic/touch areas, on venues and in staff offices
- IDOs and security will monitor all common spaces for compliance

Air Scrubbers

Portable, high-capacity medical grade air filtration devices may be placed in areas considered in high-risk, such as medical and wellness screening spaces or any area an IDO deems appropriate.

Cleaning and Decontamination Processes Long ray Corded or Cordless Foggers

Long ray foggers will be deployed to apply the disinfectants to the treated surfaces. Fogging on products is superior to other methods as the fogger will create an even spread of the product on the treated surfaces and deploy them much more quickly than traditional spray bottles or other handheld devices. Foggers also reach surfaces that are often overlooked by direct application methods which help ensure a more.

ZBioscience (ZBS) Probiotic Cleaner and Disinfectant













ZBS Multitask cleaner will be used to clean and sanitize surfaces and remove all dirt, debris and biofilm. After the cleaning process the ZBS Enviro-Mist disinfectant will be fogged onto the surfaces to prevent pathogens and viruses from taking hold and spreading on the surfaces.

SandersTM Containment Filter (Air Filtration)

SandersTM media is a new, synthetic filter developed and now available, that has efficiencies higher than HEPA, 99.99980% @ 0.1 micron. Independently tested on virus VFE. The filters main advantage is that, unlike old, hard- sided, micro-fine glass HEPA's, it is a soft flexible pad with a very low static pressure, .17 W.C. @ 125 cfm/sq. ft. For the first time, this allows for HEPA or near HEPA filtration of the return air duct directly, in any room. This means that now all spaces may be filtered with HEPA air quality without any reconstruction costs of transforming the HVAC unit for these works on all installed units. By attaching this pad over every return vent or at the main unit, you will capture most particles the size of known pathogens, as it is about to enter the HVAC system (source capture). This may be deployed in addition to the air scrubbers for each room.











ANNEX I

SYMPTOMS - (SUSPICIOUS / SUSPECTED CASE)

CRITERION 1	CRITERION 2	CRITERION 3
Any person with 2 or more of the following symptoms: a) Fever: 37.5 °C or + b) Sore throat c) Breathing difficulty d) Headache e) Muscle aches f) Diarrhea / vomiting g) Sudden loss of taste or smell with no other identified cause	a) Healthcare operator b) Essential staff c) Close contact with a confirmed case 14 days after contact Presenting 1 or more of the symptoms mentioned above	Children or adolescents from 0 to 18 years of age with 3 days of fever + 2 of the following symptoms: a) Skin rash or bilateral conjunctivitis without pus or signs of mucocutaneous inflammation (mouth, hands or feet). b) Hypotension or shock. c) Characteristics of myocardial dysfunction, pericarditis, valvulitis or coronary anomalies d) Acute gastrointestinal symptoms (diarrhea, vomiting or abdominal pain).

Suspicious case criteria are dynamic. It is suggested to periodically access the WHO website (https://www.who.int/) to get updated information.











ANNEX II CORRECT HAND HYGIENE

How to wash your hands with soap and water or an alcoholic sanitizer

- 1. Place a sufficient quantity of product to cover all surfaces to be treated on the palm of the hand
- 2. Wet your hands with water.
- 3. Place in the palm of the hand a sufficient quantity of product to cover all surfaces to be treated in the palm of the hand
- 4. Rub the palms of your hands
- 5. Rub the palm of the right hand against the back of the left hand interlocking the fingers, and vice versa
- 6. Rub your palms together, fingers intertwined
- 7. Rub the back of the fingers of one hand with the palm of the opposite hand, grasping the fingers
- 8. Rub the left thumb with a rotational motion, encircling it with the palm of the right hand, and vice versa
- 9. Rub the fingertips of the right hand against the palm of the left hand, making a rotating motion, and vice versa
- 10. Rinse hands with water
- 11. Dry with a disposable towel
- 12. Use the towel to turn off the tap

The process should take 40-60 seconds (20-30 second are enough with an alcoholic sanitizer) and once dry, your hands are safe













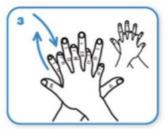
Wet hands with water




apply enough soap to cover all hand surfaces.



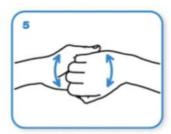
Rub hands palm to palm



right palm over left dorsum with interlaced fingers and vice versa



palm to palm with fingers interlaced



backs of fingers to opposing palms with fingers interlocked



rotational rubbing of left thumb clasped in right palm and vice versa



rotational rubbing, backwards and forwards with clasped fingers of right hand in left palm and vice versa.



Rinse hands with water



dry thoroughly with a single use towel



use towel to turn off faucet



...and your hands are safe.











How to Handrub?

RUB HANDS FOR HAND HYGIENE! WASH HANDS WHEN VISIBLY SOILED

Duration of the entire procedure: 20-30 seconds



Apply a palmful of the product in a cupped hand, covering all surfaces;



Rub hands palm to palm;



Right palm over left dorsum with interlaced fingers and vice versa;



Palm to palm with fingers interlaced;



Backs of fingers to opposing palms with fingers interlocked;



Rotational rubbing of left thumb clasped in right palm and vice versa;



Rotational rubbing, backwards and forwards with clasped fingers of right hand in left palm and vice versa;



Once dry, your hands are safe.



Patient Safety

A World Alliance for Safer Health Core

SAVE LIVES
Clean Your Hands

All researching presentions have been taken by the World Health Organization to redy the information contained in this document. Here were, the published material is being distributed without warranty of any kin either expressed or implied. The responsibility for the interpretation and use of the material lies with the reader, to no event shall the World Health Organization be halfs for derranges unamy from its use.

8. 844--- 750













ANNEX III CORRECT USE OF THE MASK

How to put on, use, remove and dispose a mask, taking into account the local provisions of compulsory use:

- Before putting on and after removing a mask of any kind, wash your hands with soap and water or with an alcohol-based disinfectant.
- Cover your mouth and nose with the mask and make sure there are no gaps between your face and the mask
- Avoid touching the mask while wearing it; If you do so by mistake, wash your hands with an alcohol-based sanitizer or soap and water.
- Change your mask as soon as it is damp and do not reuse disposable masks.

How to put on, use, remove and dispose a mask, taking into account the local provisions of compulsory use:

- While wearing the mask, try as much as possible to minimize actions that facilitat transmission, such as speaking with the mask on.
- To remove the mask: take it from behind, without touching the front of the mask. Dispose single-use masks immediately in a closed container; and wash your hands with soap and water or with an alcohol-based sanitizer. If the mask is made of cloth (not disposable), follow the recommendations of the health authorities regarding its safe washing and reuse.
- Never rest the masks on a surface. If this happens, the surface should be cleaned and disinfected with bleach or alcohol.











NIT.: 860.077.223-7 / Cra. 74 # 25F - 10 Barrio Modelia - Bogotá, Colombia

PBX: 263 2225 - 295 0867 / Cel.: 316 834 8916 E - mail: fedepatin@gmail.com - info@fedepatin.org.co

www.fedepatin.org.co

HOW TO WEAR A MEDICAL MASK SAFELY

who.int/epi-win

Do's



Wash your hands before touching the mask

Inspect the mask for



Find the top side, where the metal piece or stiff edge is



Ensure the colored-side faces



Place the metal piece or stiff edge



Cover your mouth, nose, and chin



Adjust the mask to your face without leaving gaps on the sides



Avoid touching the



Remove the mask from behind the ears or head



Keep the mask away from yourself and from surfaces while removing it preferably into a closed bin



Discard the mask immediately after use,



Wash your hands after discarding the mask

Don'ts





Do not wear a loose mask



Do not touch the front of the mask



Do not remove the mask to talk to someone or do other things that would require touching the mask



Do not Use a ripped or



Do not wear the mask only over mouth or nose



Do not leave your used mask within the reach



Do not re-use the mask

Remember that masks alone cannot protect you from COVID-19. Stay at least 1 meter away from others and wash your hands frequently and thoroughly, even while wearing a mask.















ANNEX IV MANAGEMENT OF SUSPECTED CASE

- 1. It is suggested that all athletes / coaches / workers immediately notify the presence of respiratory symptoms or fever, and refrain from attending the event. This situation must be reported to the medical staff of the institution and make the relevant assessments in accordance with the provisions of the health authority.
- 2. Before the identification of a suspicious case from an assessment or a clinical examination of an athlete, a coach or worker, It is recommended to perform or apply for a medical PCR test (polymerase chain reaction) for the detection of viral genetic material.
- 3. Before the confirmation of a case of COVID 19, close contacts will be defined according to regulations by the health authority.
- 4. In case athletes, coaches or workers had a close contact with a confirmed case, they should be in strict isolation for 14 days as from the last day of contact. That is why it is recommended to avoid visits from friends or relatives that do not live together as well as social gatherings, including those involving a limited amount of people. The isolation and monitoring of close contacts in the individual rooms of sports institutions or training centers is suggested.
- 5. An isolation space should be arranged within the training area to allow any athletes, coaches or workers showing symptoms during the day to be in isolation in that space (and wearing a surgical mask provided by the facility) until an assessment is made by the medical team and a decision is made about whether such cases are possible "suspected cases"
- 6. Proper cleaning and disinfection of the environments where the suspected case was detected should be carried out.
- 7. Self-reporting of signs and symptoms of COVID 19 will be encouraged through the training staff
- 8. Medical controls, in case of athletes' examinations and symptoms, may include the PCR test for COVID 19 (SARS CoV 2).
- 9. The clinical controls on the participants in the training sessions should be performed daily, in order to detect early signs and / or symptoms of COVID 19.













NIT.: 860.077.223-7 / Cra. 74 # 25F - 10 Barrio Modelia - Bogotá, Colombia PBX: 263 2225 - 295 0867 / Cel.: 316 834 8916

E - mail: fedepatin@gmail.com - info@fedepatin.org.co

www.fedepatin.org.co

ANNEX V

Social Distancing VS Sports Distancing

According to the epidemiological phase around athletes, training will be allowed:

Strictly at home (Mandatory social isolation): only general physical training, agility, endurance and development of other skills can be carried out according to the availability of materials.

In small groups (<10 people in total) in which you can share the tools avoiding physical contact and maintaining a social distance of 2m. It is allowed to train skills WITHOUT PHYSICAL CONTACT, although it can occur accidentally.

Although many of the sports of the Colombian Rollersports Federation are individual and, therefore, represent a low risk of contagion, all unnecessary behaviors will have to be modified, taking into account the recommendations that are set out in detail below:

- 1. Social distance
- 2. Frequent hand hygiene
- 3. The use of a three-layer (surgical) mask.

It should be noted that the use of the latter is not a substitute for social distancing measures or the need to maintain interpersonal safety distance, although it may be considered an additional measure when it is temporarily impossible to maintain the minimum safety distance.

Research is currently underway to determine the optimal distance that should be maintained between people during physical activities. In the Belgian-Dutch study "Why in times of COVID-19 you should not walk / run / bike close behind each other", it is highlighted (very preliminarily) that when humans move in space, the kinetics of saliva micro-droppelets is different from situations in which people are standing. For this reason, "you have to increase the physical distance when walking, running or cycling. When someone breathes, sneezes, or coughs during a run, these particles remain in the air. The person running behind (in the so-called sliding flow) passes through this cloud of saliva droplets".

This conclusion is reached by simulating the behavior of the saliva particles of the person during the movement, so it is recommended to stay out of this flow, since (according to the previous research) people who sneeze or cough spread the drops with greater force and at a greater distance.

It is advised that the distance between people moving in the same direction and on the same route is at least 4-5 meters in case of walking and 10 meters in case of running. To ride a bicycle, you need at least 20 meters of distance between people. At crossings and overtaking, the horizontal safety distance should be increased to 3 metres.

We will have to wait for the results of larger studies, with a greater number of cases, to define the relationship between the COVID-19 virus and humans on the move.









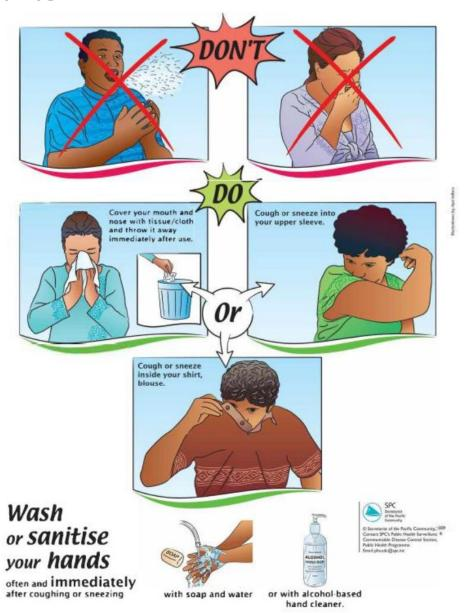


NIT.: 860.077.223-7 / Cra. 74 # 25F - 10 Barrio Modelia - Bogotá, Colombia

PBX: 263 2225 - 295 0867 / Cel.: 316 834 8916 E - mail: fedepatin@gmail.com - info@fedepatin.org.co

www.fedepatin.org.co

ANNEX VI: Respiratory Hygiene













www.fedepatin.org.co

ANNEX VII Of the Sports Stage and the Competition

The situation caused by the pandemic is changing on a day-to-day basis, the situation may improve or on the contrary it may be more difficult, as we have been able to show in the world. For this reason, the orientations towards competitive activities may change in accordance with the evolution of the pandemic and the guidelines of the National Government.

Orientations in the transport to the sports scene and return to the hotel

- 1. The only transport authorized to be used by any person participating in the sporting event will be the one assigned by the organization of the event.
- 2. The distance between passengers inside vehicles must be at least one meter and at the waiting places to board two meters.
- 3. Use gel and/or alcohol when getting on and off the transport.
- 4. Use the anti-fluid mask at all times and correctly.
- 5. Keep the ventilation of the vehicles used active.
- 6. Strictly comply with the guidelines established by the National Government. Strict compliance with the transport protocol will be the responsibility of the transport company, which will be supervised by the organization of the event.

Orientations when arriving at the sports stage

The events will be held without an audience, except for guidance from the organization of the Event, by the National, Departmental or Municipal Government and for no reason will the entry of the general public, family members or companions be allowed. Admission will be only for authorized and accredited personnel. It is important to establish that the entry of athletes and auxiliaries will be subject to sports programming, for no reason will accredited people who have not scheduled competition be allowed to enter

To carry out the competition activities, the following provisions must be complied with:

- 1. All athletes, coaches and other officials to participate in the competition must have their own personal hygiene kit and the mandatory protective elements (anti-fluid mask).
- 2. When entering the sports scene, the athlete, coach and other officials must disinfect the footwear, in the places located to carry out this activity.
- 3. The athlete must keep the required distance of two meters with anyone, including his coach and his fellow competition, whom he will not be able to hug, greet with a kiss, greet by hand. etc. In the same way when saying goodbye, he will do it with a signal, without any kind of contact.
- 4. Preferably the athlete should arrive at the competition stage as prepared as possible, in order





www.fedepatin.org.co

to use the dressing rooms as little time as possible.

- 5. The coach and the other officials may not remove the anti-fluid mask and, if possible, the protective glasses.
- 6. Only athletes and officials corresponding to the competition scheduled on each day, by the organization, may enter the stage, taking advantage of the regulations that the National Government determines for the capacity of sports scenarios.
- 7. The stage will have areas for the delegations that guarantee the distance between each person. The crowded use of enclosed spaces such as dressing rooms, lounges, offices and more will not be allowed.
- 8. Temperature checks will be taken for all people when entering the stage and people with a temperature greater than 37.5 degrees will not be allowed to enter, even if they are officially registered in the event or have competed the previous day.
- 9. Hand disinfection with antibacterial gel or alcohol should be performed at least 2 times per day. Avoiding in this way to promote crowds in the bathrooms.
- 10. To have an adequate control of the scenarios, two exclusive doors will be enabled for entry and exit. For the entrance, a perimeter will be established with the biosecurity measures of the sports venue to verify the entry of authorized persons. And for the exit, it will be ensured that it maintains the social distancing required during the evacuation of the stage.

Competition guidelines

- 1. At the time of being called to the competition, the athlete may remove the anti-fluid mask to allow better breathing conditions while performing it. Once the competition is over, the anti-fluid mask must be put on again.
- 2. After the end of the day of competition, be sure to keep the anti-fluid mask well placed until you reach the hotel.
- 3. The coach, judges and other officials, may not remove at any time the anti-fluid mask, in the same way they must use antibacterial gel on the hands repeatedly.
- 4. Hydration will be personal and private, that is, it must be used in a particular and exclusive way.
- 5. The warm-up will be established by the number of athletes on the track, and according to the dimensions of the sports scenario, warm-up shifts will be scheduled to ensure distancing.
- 5. Prior to entering the competition track to warm up, the disinfection of specialized sports implements for personal use must be done. Next, use antibacterial gel on hands.
- 7. Areas will be demarcated in the sports scenario, to locate athletes, coaches, science teams applied to sport, judges, first aid, communication personnel, technical commission and logistics personnel, which must be respected at all times.
- 8. The delimited areas will be demarcated according to the characteristics of the regulations of the sports discipline and the competition scenario.
- 9. The format for the development of the competition will be established according to the following parameters:
 - a. Sports discipline: Speed Skating
 - b. Individual, group, team competition
 - c. Sports programming by categories, branches and specialties, with schedules of





www.fedepatin.org.co

strict compliance.

d. Respect for the times of disinfection and cleaning of the stage.

Ceremonies and meetings

- 1. The Technical Meeting or Informative Meeting may be held virtually or in person, in a room with biosecurity conditions, only the official delegates of each delegation, personnel of the Colombian Skating Federation, personnel of the organization duly accredited, can access this meeting.
- 2. There will be no traditional opening and closing ceremonies of these events, with the aim of avoiding crowds, and massive displacements to the stages. The organization will define the methodology for the development of these important ceremonies.
- 3. The award ceremony will be made with a distance of 2.0 m. between each of the drawers of the podium (1st-2nd-3rd), the athletes will reward themselves, each of them taking the corresponding medal, located on the side of the podium, without contact between the athletes. The photos will be taken by the official photographer of the event.

Logistics

- 1. Disinfection points will be installed on the stage, with alcohol and antibacterial gel.
- 2. The bathrooms will be supervised to avoid crowds.
- 3. All areas must be properly marked and demarcated.
- 4. According to the characteristics of the competition, all logistics personnel will be trained in the application of biosecurity protocols for the development of the events. The organization of the event must guarantee the provision of biosecurity elements to be able to fulfill the functions.
- 5. All information regarding the competition will be made through virtual channels. The administrator of the sports venue must guarantee the maintenance, cleaning and cleaning of biosecurity, on a permanent basis.
- 6. Each scenario must have first aid personnel, with biosecurity protocols and equipment to attend to the health situations presented before and during the competition.
- 7. In case of sports accidents, it will be attended only by the first aid personnel in charge of the event in the first instance and by specialized medical personnel.

Orientations when leaving the sports stage

- 1. Athletes who complete their sports competition must leave the stage, and may not stay as an audience for other tests in the case of speed skating.
- 2. Verify that you have collected all your belongings including your sports equipment, making sure when changing the uniform to maintain the distance between each athlete, coach and other officials.





www.fedepatin.org.co

- 3. Make sure you are the only person who moves or handles your belongings, do not allow anyone to handle them.
- 4. Keep the anti-fluid mask in place at all times.
- 5. Disinfect your hands with antibacterial gel or alcohol, do it carefully.
- 6. Get off the sports stage as quickly as possible through the indicated door, remember that we must be strict with the designated schedules, your teammates are close to entering and the sports stage must be available.
- 7. Go immediately to your designated hotel, using the same assigned means of transportation.











NIT.: 860.077.223-7 / Cra. 74 # 25F - 10 Barrio Modelia - Bogotá, Colombia

PBX: 263 2225 - 295 0867 / Cel.: 316 834 8916 E - mail: fedepatin@gmail.com - info@fedepatin.org.co

www.fedepatin.org.co

ANNEX VIII Informed consent

INFORMED CONSENT FOR SKATING SPORTS COMPETITION ACTIVITIES IN COLOMBIA

I,, identified with ID No.
understand and accept that I must comply with the requirements and
recommendations established by the COLOMBIAN ROLLERSPORTS FEDERATION in the BIOSAFETY PROTOCOL OF SPORTING EVENTS.
Likewise, I assume responsibility for the risk of contagion that involves participation in the sporting event called <u>WORLD SPEED</u>
SKATING CHAMPIONSHIPS 2021 – IBAGUÉ, TOLIMA – COLOMBIA, NOVEMBER 6 to 13, 2021, for me and my
family. I have been explained all the additional risks that I assume when participating in the event and, therefore, I commit to comply
with the PROTOCOL OF BIOSAFETY OF SPORTS EVENTS FOR DISCIPLINES OF THE COLOMBIAN ROLLERSPORTS FEDERATION. In
addition to this, I promise to communicate if I have any warning signs. Release of responsibility to the COLOMBIAN ROLLERSPORTS
FEDERATION/ LEAGUE, and its staff in the event of being diagnosed with COVID-19, because I understand that its contagion could be
at any time and in any space. Likewise, I understand that the fact of having had a previous exposure to the virus does not free me
from a reinfection, so I am committed to complying with the aforementioned biosecurity protocol. I am aware that despite
compliance with all biosecurity protocols there is a probability of getting infected with COVID 19. In addition, I understand that
despite the tests that have been previously performed on me and that I do not have symptoms, I have the possibility of being an
asymptomatic carrier of the disease and that the risks associated with COVID 19 exposure are: death, respiratory distress syndrome,
coagulopathies, severe thrombotic events, other manifestations such as respiratory, gastrointestinal, neurological events related to
COVID 19 and in general increased likelihood of complications of illness pre-existing ages, as well as the probable sequelae resulting
from the suffering of the disease.

I recognize that my decision to participate in this event is totally free and voluntary and I accept the guidelines for sports competition established in the PROTOCOL OF BIOSAFETY OF SPORTS EVENTS FOR SPORTS DISCIPLINES OF THE COLOMBIAN ROLLERSPORTS FEDERATION, approved by the Ministry of Sport, for the modality that I practice and, therefore, I recognize the signature and content of this informed consent.

Athlete/Official sign:	Parent/Guardian sign:
Athlete/Official names:	Parent/Guardian names:
ID Card No:	ID Card No:
Telephone number:	Telephone number:
E-mail:	E-mail:
Club:	Club:
League:	League:







